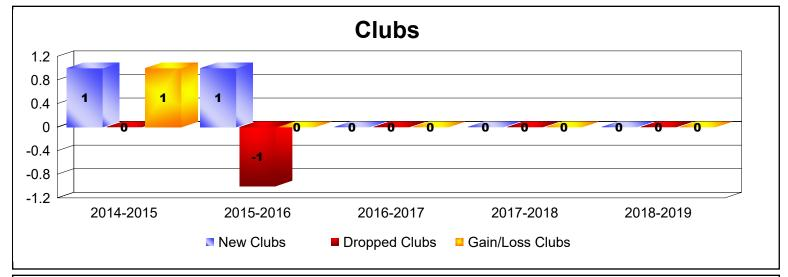
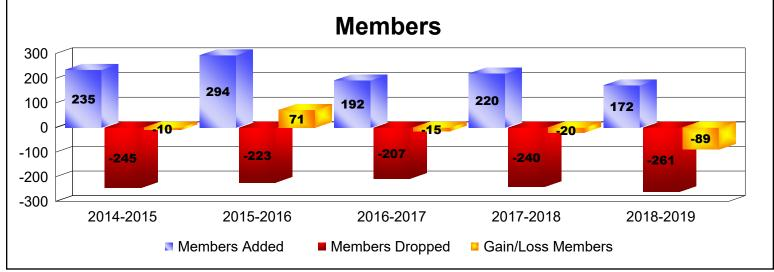
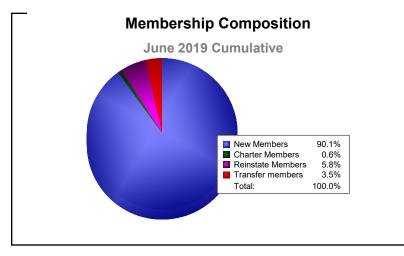
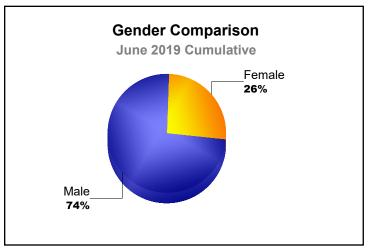
District 27 D1 As of June 2019 Cumulative

Year	New Clubs	Dropped Clubs	Gain/ Loss Clubs	New Members	Charter Members	Reinstate Members	Transfer Members	Total Member Added	Total Members Dropped	Gain/ Loss Members
2014-2015	1	0	1	190	34	5	6	235	-245	-10
2015-2016	1	-1	0	254	20	7	13	294	-223	71
2016-2017	0	0	0	180	0	7	5	192	-207	-15
2017-2018	0	0	0	209	0	5	6	220	-240	-20
2018-2019	0	0	0	155	1	10	6	172	-261	-89
Average	0	0	0	198	11	7	7	223	-235	-13









MBR0065 Page 1 of 1 10/23/2019 1:29:18PM